

AMURIA DISTRICT LOCAL GOVERNMENT COUNCIL SCORECARD ASSESSMENT FY 2018/19



L-R: Ms. Rose Gamwera, Secretary General ULGA; Mr. Ben Kumumanya, PS. MoLG and Dr. Arthur Bainomugisha, Executive Director ACODE in a group photo with award winners at the launch of the 8th Local Government Councils Scorecard Report FY 2018/19 at Hotel Africana in Kampala on 10th March 2020

1.0 Introduction

This brief is developed from the main Scorecard Report titled "The Local Government Councils Scorecard FY 2018/19. The Next Big Steps: Consolidating Gains of Decentralisation and Repositioning the Local Government Sector in Uganda." The brief report highlights the performance of elected leaders and Council of Amuria District Local Government.

1.1 About the District

Located in the Eastern part of Uganda, Amuria District is one of the districts that constitute the Teso Sub Region. The district comprises sub counties of Abarilela, Abia, Akeriau, Asamuk Kuju, Morungatuny, Ogolai, Ogongora, Olwa, Orungo Willa and Amuria Town Council. The national housing and population census of 2014 estimated that the district has a population of 183,343 (89,434 male and 93914 female). Amuria District is bordered by the districts of Kapelebyong, Katakwi, Soroti, and Alebtong in the north, east, south and west respectively.

1.2 The Local Government Councils Scorecard Initiative (LGCSCI)

The main building blocks in LGCSCI are the principles and core responsibilities of Local Governments as set out in Chapter 11 of the Constitution of the Republic of Uganda, the Local Governments Act (CAP 243) under Section 10 (c), (d) and (e). The scorecard comprises of five parameters based on the core responsibilities

of the local government Councils, Chairpersons, District **Speakers** and Individual Councillors. These are classified into five categories: Financial management and oversight; Political functions and representation; Legislation and related functions: Development planning and constituency servicing and Monitoring service delivery. The parameters are broken down into quantitative and qualitative indicators. Separate scorecards are produced for the District Chairperson, Speaker, individual Councillors, and Council as a whole.

The major rationale of the LGCSCI is to induce elected political leaders and representative organs to deliver on their electoral promises, improve public service delivery, ensure accountability and promote good governance through periodic assessments.

1.3 Methodology

The 2018/19 LGCSCI assessment used face-to-face structured interviews, civic engagement meetings, documents' review, key informant interviews, field visits and photography to collect the relevant data. The assessment was conducted between November and December 2019. A total of 23 elected leaders (21 District Councillors, Chairperson and Speaker) and Council were assessed.

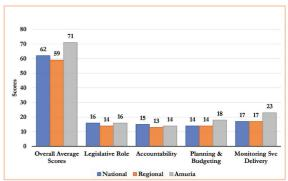
2.0 Results of the Assessment

This section highlights the performance of Council, Chairperson, Speaker of Council and Councillors of Amuria District Local Government during the FY 2018/19.

2.1 District Council

The performance of Amuria District Council during FY 2018/19 was 71 points, an improvement from 64 points in FY 2016/17. This performance impressive particularly the parameters of monitoring service delivery (23 out of 30 points) and planning and budgeting (18 out of 25 points). The performance was comparatively above the national and regional average of 62 and 59 points respectively ranking the district 8th out of 35 districts. It is also worth noting that the council performance was above average across all parameters as indicated in Figure 1.

Figure 1: Performance of Amuria
District Council on Key Parameters
Relative to National and Regional
Average Performances



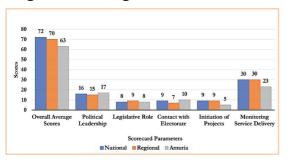
Source: Local Government Councils Scorecard Assessment FY 2018/19

2.2 District Chairperson

During the year under review, the District Chairperson for Amuria District was Hon. Robert Okitoi Erisa. He subscribes to the UPC party and was serving his first term in office. In terms of performance, Chairman Okitoi scored 63 points, registering a decline from 88 out of 100 points garnered in the previous assessment. His best

performed parameter was contact with the electorate where he scored maximum points. The Chairman's score under the parameter of monitoring service delivery (23 out of 30 points), was below the national and regional average score as shown in Figure 2. A summary of the Chairperson's performance is shown in Table 2.

Figure 2: Performance of Amuria District Chairperson on Key Parameters Relative to National and Regional Average Performances

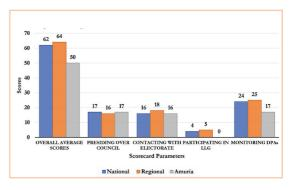


Source: Local Government Councils Scorecard Assessment FY 2018/19

2.3 District Speaker of Council

The Hon. Charles Otim representing the people of Morungatuny & Olwa was being assessed for the first time as a speaker having replaced Hon. Akol Ketty who relocated to the newly created, Kapelebyong District. Hon. Otim subscribes to the ruling NRM party. His performance stood at 50 points, a performance that was below the national and regional average of 62 and 64 point as indicated in Figure 3. His best performance was registered under the parameter on his contact with the electorate with evidence showing that he was able to convene community meetings on issues of service delivery with his electorate. However, his worst performance was in participation at LLGs, where he scored no point, having failed to provide evidence of attending meetings at sub county level. Table 3 provides details of the Speaker's performance.

Figure 3: Speaker of Council's Performance on Key Parameters Relative to National and Regional Average Performances

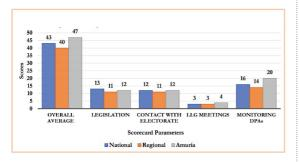


Source: Local Government Councils Scorecard Assessment FY 2018/19

2.4 District Councillors

During the year under review, 21 councillors were assessed (5 were assessed using secondary data). Overall, the average performance of councillors during FY 2018/19 was 47 points indicating a sharp decrease in performance from 60 points in FY 2016/17. The best performed parameter was contact with electorate (12 out of 20 points) while the worst performed parameters were participation in Lower Local Governments (4 out of 10 points) and monitoring service delivery (20 out of 45). This performance was however. above the national and regional average for councillors. At individual level. Hon. Moses Emabu from Ogalai was among the top performers in the country having scored 90 out of 100 possible points. He was followed by Hon. David Ewayu from Kuju and Abia with 84 points and Hon. Silver Omer Ecomu from Asamuk with 81 points. On the other hand, Hon. Beatrice Ayano Jennipher from Morungatuny, Ogolai and Olwa emerged as the best female councillor in Amuria District Council scoring 64 out of 100 points. The comparative performance at national and regional levels is provided in Figure 4. Details of councillors' performance are shown in Table 4.

Figure 4: Performance of Amuria District Councillors on Key Parameters Relative to National and Regional Average Performances



Source: Local Government Councils Scorecard Assessment FY 2018/19

3.0 Key Factors Affecting Performance

- Laxity of political leaders undertaking their in roles: It was observed that since the scorecard assessment was not carried out during FY 2017/18 a number of councillors relaxed and did not do their work. This greatly affected their scores since many did not keep record of the work they were undertaking.
- Delay in conducting monitoring and poor documentation: It was noted that many councillors

- conducted monitoring of service delivery towards the end of the Financial Year, hence it made it difficult for follow up of actions to be taken before end of the FY; many councillors also produced monitoring reports very close to the assessment.
- Lack of participation in Lower Local Government. Several councillors did not meet the threshold (4 meetings) for attendance of council meetings at the sub county level. This was attributed to lack of proper coordination in scheduling meetings by the officials at the LLGs and district.

4.0 Recommendations

- Councillors need to improve on documentation after monitoring as well as conducting follow up visits to ensure improved services to their electorate.
- Councillors need to put more efforts, commitment and devise creative ways of organizing meetings with electorate especially for feedback and demanding for better services in their constituencies.
- The Office of the Speaker and LLG heads need to harmonize schedules for meetings to avoid collisions at the respective levels.
- The councillors need to keep close contact with their electorate to ensure generation of community needs and issues for quality representation.

ery	Sub Total	30	23	17
Monitoring Service Delivery	ENB	4	0	2
ce D	JA∃	4	0	-
ervi	Agriculture	4	4	7
g S	Roads	4	4	7
orin	Water	4	က	7
onit	Health	5	2	က
Ž	Education	Ŋ	വ	က
put 1g	Sub Total	20	18	14
ing a getin	Local Revenue	=	6	2
Planning and Budgeting	District Budget	4	4	4
Д	Plans, Vision and Mission	Ŋ	2	2
	Sub Total	52	14	15
ity	Principles of Accountability	က	0	0
tabil	Involvement of CSO	7	7	7
Accountability	Administrative Accountability			
Ac	Political Accountability	8	7	5
	Fiscal Accountability	4	4	<u>ი</u>
	Sub Total	25	16	16
	Capacity Building	က	2	2
	Petitions	7	0	-
	Legislative Resources	4	2	က
_	Public Hearings	2	-	-
Legislation	Conflict Resolution Initiatives	_	_	_
-egi	Ordinances	က	က	2
_	Motions passed by the council			
	Committees of Council	က	က	7
	Membership to ULGA	က	0	7
		7	0	-
	Rules of Procedure	8	Ŋ	7
4)	2018/19	100	71	62
nance	2016/17	100	64	51
Performance	District	Max Score	Amuria	Average

Table 2: Performance of Amuria District Chairperson FY 2018/19

	Sub Total	45	23	29
Monitoring Service Delivery	Environment	2	က	က
Ser.	JA∃	2	ဗ	7
toring Se Delivery	Water Sources	_	က	4
torii Del	Roads	7	7	2
onit	Schools	_	0	ις.
Ž	Health	7	8	5
	Agriculture	7	5 2	9
of s	Sub Total	10		
Initiation of Projects	NGOs	2	-	2
litia Pro	Communal Projects	2	-	-
=	Projects Initiated	က	3	က
ct	Sub Total	10	10	ω
Contact with	Issues by electorate	77	2	4
Contact with Electorate	Meetings Electorate	2	2	4
D	Sub Total	15	ω	6
Legislative Role	Bills by Executive	5	0	7
gislat Role	Motions Executive	ω	9	2
Le	Council	2	7	7
	lstoT du2	20	17	16
qi	Central gov't	4	4	က
dersk	Commissions/ Boards	2	2	2
Political Leadership	Oversight civil servants	4	4	က
litic	State of affairs	2	2	7
Po	Monitoring admin	2	4	4
	DEC		-	2
or ce	2018/19	100 3	63	72
Perfo	71/9102	100	88	62
	Terms		-	
	Political Party		UPC	
Identifiers	District		M Amuria	
entif	Gender		Σ	
Ide	Иате		Robert Okitoi Erisat	Average Score

AMURIA DISTRICT LOCAL GOVERNMENT COUNCIL SCORECARD ASSESSMENT FY 2018/19

Table 3: Speaker of Council's Performance, Amuria District FY 2018/19

	imoi ano	ر ا	7	4
Φ	Sub Total	5 45	4 17	3 24
Monitoring Service Delivery	Environment	5	7	-
Ser	Roads FAL	2	8	4
toring Se Delivery	Water	. 2	-	4
itor De	Agriculture		-	က
Mon	Education		က	4
	Health	7	က	2
LLG	רדפ	10	0	4
	Participation in		(0	(0
; ite	Sub Total	20	16	16
Contact Electorate	Coordinating Centre	6	5	ω
Cc	Electorate	Ŧ	7	∞
	Meetings			
Ë	Sub Total	25	17	17
nuc	Special Skills	2	0	0
ပိ	Record of Motions	3	3	2
ver	Records Book	2	2	2
Presiding over Council	Business Committee	3	_	2
esid	Procedure	6	0	7
Pre	Pules Of			
	Chairing Council	3	7	က
οcι	% Change			18
Performance	2018/19	00	50	62
rfoi		100		_
Pe	2016/17	100		57
	Terms Served		-	7
	Gender		Σ	
	District		Amuria	
			<u>`</u>	
S			Morungatuny & Olwa	
ifier	Constituency		ung Iwa	
Identifiers			Morung & Olwa	
lo	6			
	Political Party	res	Charles Otim NRM	
		laximum Scores	Ε	
		m.	ğ	ا ه
	Иате	cim	ırles	Average
		Max	Cha	Ave
				انب

Table 4: Performance of Amuria District Councillors FY 2018/19

	Sub Total	45	42	38	38	35	30	29	16	27
very	ENB	2	5 4	5 3	3	5 3	5 3		0 1	
Monitoring Service Delivery	TAT	2	2	2	2	-	2	0 4	0	1 1
rvice	Roads	7	2	/ /	/ /		3	2	1	2
g Sei	Water	7	7	7	7	-	7	2	4	2
torin	Agriculture	7	7	3		7	3	2	-	5
Jonit	Education	7				7		2	2	5
_	Health	7	7	7	7	7	3	2	2	2
LLG	Sub county meetings	10	8	10	10	8	10	9	10	0
ct	Sub Total	20	20	20	20	20	20	20	20	17
Contact Electorate	Office	ဝ	6	6	6	ဝ	6	6	6	6
	Meeting Electorate	Ξ	11	7	7	Ξ	7	11	11	8
	Sub Total	25	20	16	13	13	13	15	20	20
ion	Special Skills	4	0	1	0	0	0	0	0	0
Legislation	Motion	5	5	5	5	2	5	0	5	5
Leç	Committee	œ	7	2	0	œ	0	7	7	7
	Plenary	œ	8	8	8	ဗ	8	8	8	8
Se	% Change		10	0	-2	12	-15	21	22	-10
Performance	2018/2019	100	06	84	81	9/	73	70	99	64
Perf	71/9102	100	82	84	83	89	98	58	54	71
	Terms Served		1	2	2	_	1	1	1	1
	Gender		Σ	Σ	Σ	Σ	Σ	Σ	Σ	Σ
iers	Constituency		Ogolai	Kuju & Abia	Asamuk	NRM Akeriau	NRM Amuria T/C	FDC Orungo	Apeduru	UPC Abarilela
Identifiers	Political		OAN	QNI	OAN	NRM	NRM	FDC	OAN	UPC
	Иате	Maximum Scores	Moses Emabu	David Ewayu	Silver Omer Ecomu	Kokas Erusu	Sebbi Okwi	Simon Etwonu	Paul Esogu Ebritish	Emmanuel Aule

	Identifiers	ifiers			Perf	Performance	9		Legis	Legislation			Contact Electorate	ct	LLG	Ž	nitor	ring (Servi	Monitoring Service Delivery	live	, <u> </u>
Иате	Political	Constituency	Gender	Terms Served	71/9102	2018/2019	% Срапде	Plenary	Committee	Motion Special Skills	lstoT du2	Meeting Electorate	Office	Sub Total	Sub county meetings	Health	Education	Agriculture Water	Roads	JA∃	ENB	lstoT du2
Maximum Scores					100	100		∞	œ	2	4 25	5 11	6	20	10	7	7	7	. 2	2	S	45
Beatrice Ayano Jennipher	NBM	Morungatuny, Ogolai & Olwa	ш	1	41	64	56	8 0) 5	0	13	11	6	20	10	5 5	8	0	-	72	2	21
Irene Ilalu	FDC	Asamuk Apeduru	ш	-	80	. 29	-16	8	8 5	0	21	11	6	20	0	5 5	5	2	2	-	0	26
Martha Apio	NRM	Amuria T/C	ш	-	22	54	-30	1	0	0	-	Ξ	6	20	2	3 7	7	7	က	7	7	31
Judith Amedo	NBM	Akeriau, Ogongora, Orungo	Щ	2	61	. 46	-25	3	3 0	0	11	0	6	6	4	5 5	2	0	-	0	4	22
Charles Engoru Echemu	NRM	PWD	Σ	7	29	45	22	8	5	0	13	0	6	6	ω	5 5	-	-	-	-	-	15
Mary Arotin	NBM	PWD	ш	-	47	33	-30	8 0	5	0	13	-	6	10	0	5 5	0	0	0	0	0	10
Peter Eregu Opolot*	IND	Willa	Σ	1	59	14	-52	8 0) 5	0	13	0	0	0	0	0 1	0	0	0	0	0	1
Joseph Collins Obwalinga*		Workers	Σ	1		13		8 0) 5	0	13	0	0	0	0	0 0	0 (0	0	0	0	0
Agnes Abeda	UPC	Kuju/ Willa / Abia	ш	-	61	30	-51	8	0 0	0	∞	0	6	6	11	1	0	0	0	0	0	2
Eugene Amodoi Okoubong*	NBM	Older Persons	Σ	1		8		8 0	0 (0	8	0	0	0	0	0 0	0 (0	0	0	0	0
Elizabeth Anyait Oriokot*	NBM	Older Persons	ш	1		8		8	0 0	0	8	0	0	0	0	0 0	0 (0	0	0	0	0
Margaret Etilu	NRM	Youth	ш	-	34	9	-82	0	0	0	0	0	0	0	0	0	0	4	-	0	-	9
Margaret Idiamat*	NRM	Abarilela	ш	-	34	-	-97	0	0	0	0	0	0	0	0	0	0	0	0	0	0	_
Average					09	47	-21	9	ო	0	12	9	9	12	4	4	ო	က	က	-	7	20

*Councillors Assessed Using Secondary Data

REFERENCES

Bainomugisha, A., Mbabazi, J., Muhwezi, W., W., Bogere, G., Atukunda, P., Ssemakula, E.G., Otile, O., M., Kasalirwe, F., Mukwaya, N., R., Akena, W., Ayesigwa, R., The Local Government Councils Scorecard FY 2018/19: The Next Big Steps; Consolidating Gains of Decentralisation and Repositioning the Local Government Sector in Uganda. ACODE Policy Research Paper Series No. 96, 2020.

Amuria DLG (2018), Council Minutes FY 2018/19
(2019), Council Minutes FY 2018/19
Republic of Uganda (1995), Constitution of the Republic of Uganda
(1997), Local Governments Act (CAP 243) as amended
UBOS (2019). District Projected Population

About ACODE: The Advocates Coalition for Development and Environment (ACODE) is an independent public policy research and advocacy Think Tank based in Uganda, working in the East and Southern Africa sub-regions on a wide range of public policy issues. Our core business is policy research and analysis, outreach and capacity building. Since it's founding 19 years ago, ACODE has emerged as one of the leading regional public policy think tanks in Sub-Saharan Africa. For the last 8 consecutive years, ACODE has been recognized among the Top-100 Think Tanks worldwide by the University of Pennsylvania's annual Global-Go-To Think Tank Index Reports.

About LGCSCI: The Local Government Councils Scorecard Initiative (LGCSCI) is a policy research and capacity building initiative implemented by ACODE and ULGA. The initiative is a strategic social accountability initiative that enables citizens to demand excellence of their local governments and enables local governments to respond effectively and efficiently to those demands with the aim of improving service delivery.

ABOUT THE AUTHORS

Eugene Gerald Ssemakula: Eugene is a researcher who for the past 15 years has undertaken various social research assignments with interests in Monitoring and Evaluation, Local Governance, financing and accountability. He is currently a Research Fellow-Monitoring and Evaluation with the Advocates Coalition for Development and Environment, where for the past 9 years has conducted annual capacity building and assessment of political leaders under the Local Government Councils Scorecard initiative. His publications can be accessed at www.acode-u.org.

Mike Epiangu is the Lead Researcher for Amuria District, and has been carrying out the scorecard since FY 2009/2010. He is currently the Programme Director for Amuria Child and Family Integrated Development Organisation (ACFID).

Teddy Atingo is a district researcher in Amuria District under the Local Government Council Scorecard Initiative (LGCSCI).

ADVOCATES COALITION FOR DEVELOPMENT AND ENVIRONMENT
Plot 96, Kanjokya Street, Kamwokya. P. O. Box 29836, Kampala. Tel: +256 312 812150
Email: acode@acode-u.org; library@acode-u.org. Website: www.acode-u.org

WITH SUPPORT FROM:

